

# **EDG SERIES**

SLIDE TYPE

# Features

- Tactile response is performed directly by larger contact pressure to ensure very stable contact.
- All UL 94V-0 fire retardant plastics used.
- Bottom epoxy sealed standard to ensure free of flux immersion during wave soldering.
- Contact wiping on make and break.
- Gold plated or silver plated contact to ensure low contact resistance and long operation life.
- Ideal for data processing, communications, remote controls and burglar alarm system use, where manual programming is required.

# **SPECIFICATIONS**

#### **1. ELECTRICAL**

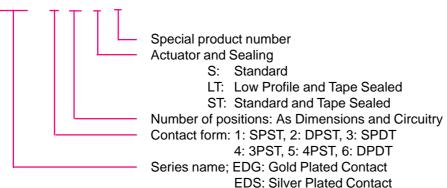
Contact rating 25mA, 24VDC Switching 100mA, 50VDC Non-switching Contact resistance Inital: 50m ohm Max. After Life test: 100m ohm Max. Insulation Resistance 1000M ohm Min. at 100VDC 500VDC Min. for 60 **Dielectric strength** seconds Capacitance between adjacent switches 5pF Max.

## 2. MECHANICAL AND ENVIRONMENTAL

Temperature rating	
Operating	-25°C to +70°C
Storage	-40°C to +85°C
Operating force	800g Max. (SPST only)
Operating life	3000 Operations
Humidity	95% RH, 40°C for 96 Hrs.
Vibration	Per MIL-STD-202F,
	Method 204D
Solderability	After flux 230 ± 5°C for
	5 ± 0.5 seconds, 95%
	coverage.
Soldering heat	260 ±5°C for 10 ±1 sec.

# PART NUMBERING SYSTEM

EDG/S X XX X X



CONSTRUCTION







Industriestr. 8 8618 Oetwil a/S. Tel: +41 43 844 94 00 Fax: +41 43 844 94 01 http://www.ehag.ch E-Mail: info@ehag.ch

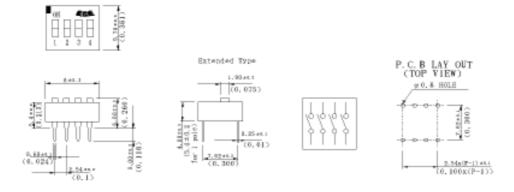
# DIMENSIONS AND CIRCUITRY SPST

Dimension A

Positions	1	2	3	4	5	8	7	8	9	10	12	15
A	3, 9 (0, 154)	6.7 (8.284)	9, 2 (8, 311)	11.7 (0.401)	14.2 (0.550)	16, 7 (1, 151)	19.2 (8.151)	21.7 (0.854)	24.2 (0.953)	26.7 (1.051)	31.8 (].258)	39, 5 (1.555)

Unit:mm(inch)

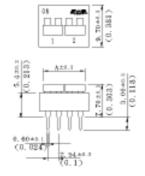
\*The dimensions of the 1 pole switch may very slightly.

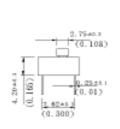


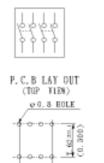
#### DPST

Dimension A DPST									
Positions	1	2	3	4	5	6			
А	6.7 (0.264)	11.7 (8.461)	16.7 (0.657)	21.7 (4.854)	26.7 (1.05)	31.8 (1.25)			

Unit:mm(inch)











Industriestr. 8 8618 Oetwil a/S. Tel: +41 43 844 94 00 Fax: +41 43 844 94 01 http://www.ehag.ch E-Mail: info@ehag.ch

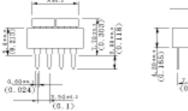
#### SPDT

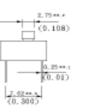
#### Dimension A 2 3 4 5 6 Positions 1 21.7 (0.854) 6.7 (0.254) 11.7 16.7 (1.461) (0.651) 31,826.7А (1.05) (1.25)Unit:mm(inch)



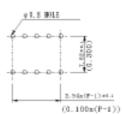


P.C.B LAY OUT (TOP VIEW)





4, 20,001, 1



### 3PST

Dimension A							
Positions	t	2	3	4	5		
à	8.2 (0.9(2)	18.7 (0.851)	24.2 (0.151)	11.8 (1.21)	33.5 (1.515)		

Unit:ww(inch)



A + b = 0

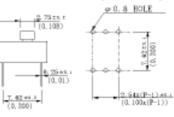
2.54+5.1 (0.1)

8, 448.3 (0, 213)

> 0<u>.00++</u> (0.024)



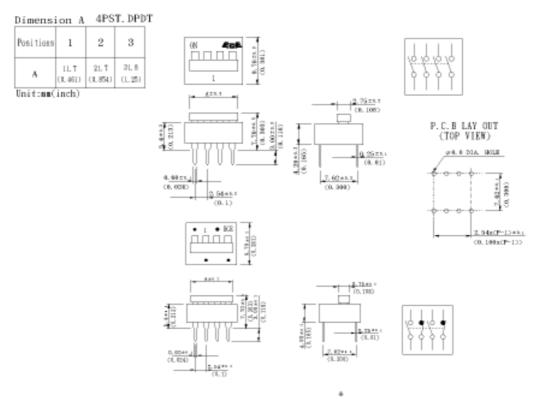
P. C. B LAY OUT (TOP VIEW)





Industriestr. 8 8618 Oetwil a/S. Tel: +41 43 844 94 00 Fax: +41 43 844 94 01 http://www.ehag.ch E-Mail: info@ehag.ch


#### 4PST . DPDT



# **OPTIONS**

1.Special top or side marking available 2.Right Angle for SPST 1-12 positions EDG(S)1xxSRA





Right angle type





3.Low profile actuators



#### 4.Low profile actuators plus top tape sealed



